

FREQUENCY OF PROSTATE CANCER IN DIFFERENT HOSPITALS OF KARACHI.

Dr. Izhar Fatima<sup>1</sup>, Dr. Soofia Nigar<sup>2</sup>, Dr. Mohammed Khalid Hasan<sup>3</sup>

**ABSTRACT...** Introduction: A study was done on the prostate cases received in pathology department, Dow Medical College, Dow University of Health Sciences, from different hospitals of Karachi to see the frequency of prostate cancer. **Objectives:** Benign hyperplasia prostate is common in middle and old age men, while prostate cancer is found more in older age group, it can occur in middle age also. **Methodology:** Slides / paraffin blocks were taken for study from 1st January 2008 to 31st December 2011 retrospectively and from 1st January 2012 to 31st December 2012 prospectively. **Results:** In present study 300 cases of prostate slides were studied in which 274 (91.33%) cases of benign hyperplasia prostate and 26 (8.67%) cases of prostate carcinoma were found of 46-74 years of age, including 2 (7.70%) cases, of 45 years of age. **Conclusions:** It is observed that the increased tendency of prostate carcinoma was found more after 50 years of age and in present study 2 cases, of 45 years of age, showing the occurrence of prostate carcinoma in early age.

**Key words:** Benign hyperplasia prostate, early age prostate carcinoma, prostate carcinoma.

Article Citation: Fatima I, Nigar S, Hasan MK. Prostate cancer; Frequency of prostate cancer in different hospitals of Karachi. Professional Med J 2014;21(3): 514-518.

## INTRODUCTION

Prostate cancer grows slowly in the prostate gland of male reproductive system; while few of them are grows aggressively<sup>1</sup>. It is the second most frequently occurring cancer and sixth leading cause of cancer death in males. The variable incidence is more than 25-fold worldwide. It is also known as fourth common malignancy worldwide<sup>2</sup>. The highest rates were recorded in the developed countries of Oceania, Europe and North America, due to early detection of slow-growing tumors by prostate-specific antigen (PSA) testing. While in the African descent Americans there is highest prostate cancer mortality rates in the world, may be due to genetic susceptibility<sup>3</sup>. Prostatic carcinoma is higher and advanced in Africa and America than other European's countries. It depends upon external (e.g., income, education, insurance status) and cultural factors. Higher levels of testosterone are found in African American men lead to increase incidence of carcinoma in that population<sup>4</sup>. Early PSA testing and improved treatment of prostate cancer cause decrease death rates in many developed countries, like Australia, Canada, United Kingdom, United States, Italy, and Norway. Incidence and mortality rates have been rising in western, central and eastern European countries and in Asia and Japan as well<sup>5</sup>. Old age, race (black), and family history are well known risk factors<sup>6</sup>.

It is more common above 50 years of age (old age) and rare before 50 years of age. Most of the cases are diagnosed 70-74 years of age and about threequarters of cases occur in men over 65 years of age<sup>7</sup>. Different types of food like dairy products, red meat, and high intake of fat are the risk factors of prostate cancer, its progression and mortality, while protective effects are gained by tomatoes, vitamin E, and selenium<sup>2</sup>. Recent studies suggest the high body mass index (BMI), high bone mass and high calcium intake may cause prostate

1. Assistant Professor (Pathology Dept). Dow Medial College, (DUHS) 2 Assistant Professor

2. Assistant Professor (Anatomy Dept). Dow Medial College, (DUHS)

3. Assistant Professor (Medical War unit-II). Civil Hospital, Karachi (DUHS)

Correspondence Address: Dr. Soofia Nigar Assistant Professor (Anatomy Dept). Dow Medial College, (DUHS) drsoofianigar71@hotmail.com

Article received on: 19/09/2013 Accepted for Publication: 12/01/2014 Received after proof reading: 28/05/2014 cancer<sup>8</sup>. Incidence of prostate cancer becomes double when first-degree relatives are affected<sup>9</sup>. With a positive family history the malignancy can be diagnosed 6 to 7 years earlier than those without affected first-degree relatives<sup>10</sup>. The 5% to 10% occurrence of all prostate cancer and 40% in 55 years of age may have a hereditary basis<sup>9</sup>. Androgens also play a major role in growth, differentiation and formation of adenocarcinoma of prostate<sup>11</sup>.

#### **MATERIAL & METHODS**

300 Slides / paraffin blocks of prostate biopsies, including 274 (91.33%) cases of benign hyperplasia prostate and 26 (8.67%) cases of carcinoma prostate, were received in the Department of Pathology, Dow Medical College, Dow University of Health Sciences, Karachi; from Civil Hospital, Government Lyari General Hospital and Government Services Hospital, Karachi, from patients, 46 to 74 years of age. The cases were received of two categories i.e. retrospectively & prospectively.

A clinical protocol including the particulars about the patients name, age, and diagnosis were obtained from the surgical pathology registers, request cards and copies of the report. Haemotoxylin and eosin (H&E) stained slides of all cases were used with special staining help in reaching a specific diagnosis.

### **RETROSPECTIVE CASES**

Out of total, 242 (80.66%) retrospective slides / paraffin blocks of biopsies of prostate, 221 (71.99%) cases of benign hyperplasia prostate and 21 (7%) cases of prostate carcinoma including 24 cases of prostate carcinoma from patients 46 to 74 years of age and 2 cases of 45 years of age were studied from 1st January 2008 to 31st December 2011.

## **PROSPECTIVE CASES**

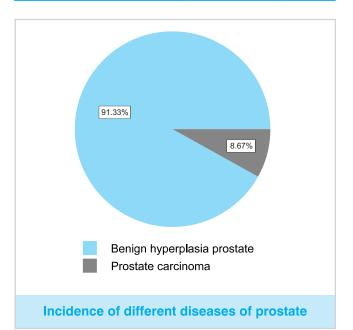
Total 58 (19.34%) prospective slides / paraffin blocks of biopsies of prostate, including 53 (17.70%) cases of benign hyperplasia of prostate and 5 (1.67%) cases of prostate carcinoma of patients, 46 to 74 years of age, were received from 1st January 2012 to 31st December 2012.

#### RESULT

In total 26 (8.67) cases of prostate carcinoma, 24 (92.30%) cases of 46 to 74 years of age (including 2 (7.70%) cases of 45 years of age), were received retrospectively and 5 (19.23%) cases were recieved prospectively, 46 to 74 years of age. The mean age is 59 years.

Disease of prostate	No. of cases	%
Benign hyperplasia prostate	274	91.33
Prostate carcinoma	26	8.67
Total	300	100

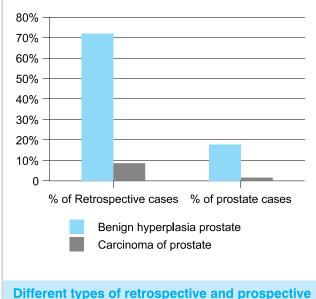
Table-I. Showing incidence of different diseases of prostate



## DISCUSSION

Prostate cancer is a commonly diagnosed cancer in western countries but there is sparse information about the demographics of this malignancy in Pakistan. An overview of prostate cancer was done in Karachi, Pakistan in 2002<sup>12</sup>. It is the most common malignant tumor in men over the age of 65 years<sup>13</sup>. In the European Union there is 13% occurrence of prostate cancer and it is not well known in Pakistan<sup>14</sup>. It is common cancer in Pakistan due to increasing elderly population and

Disease of prostate	No. of retrospective cases	% of retrospective cases	No. of Prospective cases	% of prospective cases	
Benign hyperplasia	221	73.67	53	17.70	
Carcinoma of prostate	21	7.0	05	1.67	
Total	242	80.67	58	19.34	
Table-II. Showing different types of retrospective and prospective cases of diseases of prostate					



Different types of retrospective and prospective cases of diseases of prostate

Disease of prostate	No. of cases	%	Age group / years			
Prostate carcinoma	24	92.30	46-74			
Prostate carcinoma	02	07.70	45			
Total	26	100				
Table-III. Showing different age group of 26 cases of prostate cancer						

relatively better diagnostic method<sup>15</sup>. In a study the incidence of carcinoma prostate was 14%<sup>16</sup>. Other studies reported 4%, 6% and 4% incidence<sup>17</sup>. A study shows 8% incidence of prostate cancer conducted on 126 patients<sup>16</sup>. Lowest incidence of carcinoma was reported in Japanese, because they take less quantity of fat<sup>18</sup>. In a study, 2% to 4% cases of prostate carcinoma were found in 40-49 years of age<sup>19</sup>. In another study, small foci of

histologic cancer were reported in 34% cases of the same age group<sup>20</sup>. Other study showed the incidence of 20% prostate cancer in 50 to 60 years age group and 50% in 70 to 80 years age group. There is lifetime risk of 42% occurrence for developing histologic evidence of prostate cancer in 50 years of age<sup>21</sup>.

In the present study, 26 (8.67%) cases of prostate carcinoma, received up to 46 to 74 years of age, in which 24 (92.30%) cases were received from 50 to 74 years of age and 2 (7.70%) cases of 45 years of age, indicating increase incidence of prostate cancer in early (45 years) age. The mean age is 59 years.

About 899,000 cases were diagnosed with prostate cancer in 2008 in Europe, and a worldwide study showed more than two-thirds of cases were diagnosed in developed countries. The highest rates are found in Australia / New Zealand, Western, Northern Europe and Northern America, due to early detection of prostate specific antigen (PSA) testing and biopsy<sup>22</sup>. In 2008, 37,051 new cases of prostate cancer were diagnosed, in UK, calculated as 101 men every day or one man every 15 minutes having/diagnosed as prostate carcinoma. The number of cases from 1975 to 2008 in UK become more than guadrupled from 8,042 in 1975 to 36,089 in 20087. Increase incidence of prostate cancer in Scotland occurred between1981 and 1996 due to start of transurethral resection of the prostate (TURP) before 1989,<sup>23</sup> and afterwards through the rising use of PSA testing<sup>24</sup>. In the USA widespread Prostate specific antigen (PSA) testing in 1986 in asymptomatic men resulted in increases in incidence (an 82% rise between 1986 and 1991)<sup>25</sup>. Prostate cancer incidence rates increased in

1973–1977, in the world, was 6 fold higher in more developed countries than less developed countries. While for long time the incidence of prostate cancer in China was remained to be the lowest in the world<sup>26</sup>.

### CONCLUSIONS

In the present study, the incidence of prostate carcinoma is 26 (8.67%) cases out of 300 cases, showing 2 (7.70%) cases of prostate carcinoma in 45 years of age (early age) while the increased tendency of prostate carcinoma was found more after 50 years of age. The median age of prostate carcinoma is 59 years and most of the cases were diagnosed as moderately or poorly differentiated tumors in older age group. Awareness about the risk factors and early diagnosis with early symptoms (of benign hyperplasia prostate) around 45 years of age is helpful to reduce and control the disease/cancer occurrence. **Copyright© 12 Jan, 2014.** 

#### REFERENCES

- 1. What Is Prostate Cancer?" American Cancer Society: Information and Resources for Cancer: Breast, Colon, Prostate, Lung and Other Forms. Web. 15 June 2010.
- Chan JM, Stampfer MJ, Giovannucci EL. What causes prostate cancer? A brief summary of the epidemiology. Sem Canc Biol. 1998a;8:263-73.
- Bock CH, Schwartz AG, Ruterbusch JJ, et al. Results from a prostate cancer admixture mapping study in African-American men. Hum Genet. 2009; 126: 637-642.
- Bray F, Lortet-Tieulent J, Ferlay J, Forman D, Auvinen A. Prostate cancer incidence and mortality trends in 37 European countries: an overview. Eur J Cancer. 2010; 46: 3040-3052.
- Daniels NA, Nielson CM, Hoffman AR, Bauer DC. Sex hormones and the risk of incident prostate cancer. Urology. Nov 2010;76(5):1034-40.
- Platz EA, Giovannucci E. Prostate cancer. In: SchottenfeldD, Fraumeni JF Jr, eds. Cancer Epidemiology and Prevention. 3rd ed. New York: Oxford University Press; 2006: 1151-1165.
- Office for National Statistics, Cancer Statistics registrations: Registrations of cancer diagnosed in 2008, England (PDF 544KB) Series MB1 no.39.

2010, London: National Statistics

- Calle EE, Rodriguez C, Walker-Thurmond K, et al: Overweight, obesity, and mortality from cancer in a prospectively studied cohort of U.S. adults. N Engl J Med 348: 1625–1638, 2003.
- 9. Carter BS, Beaty TH, Steinberg GD, et al: Mendelian inheritance of familial prostate cancer. P r o c Natl Acad Sci U S A 89: 3367–3371, 1992.
- 10. Bratt O: Hereditary prostate cancer: clinical aspects. J Urol 168: 906–913, 2002.
- 11. Haas GP, and Sakr WA: **Epidemiology of prostate** cancer. CA Cancer J Clin 47: 273–287, 1997.
- 12. Epidemiological data of 282 incident CaP cases registered at Karachi Cancer Registry (KCR) during 1st January 1995 to 31st December 2002 were reviewed. Incidence and trends were studied in 2 time periods, 1995-7 and 1998-2002.
- 13. Neal D. **The prostate and seminal vesicles.** In: Mann CV, Russel RCG, William NS, eds. Bailey and Love's short practice of surgery. 22nd ed. Chapman Hall; London: 1995. p 970–85.
- 14. Brawer Mk, Chartner Pc, Bactie J, Buckner DM, Robert L. Screening for prostatic carcinoma with prostate specific antigen. J Urol 1992;147:841–5.
- 15. Iqbal SA, Sial K. Problems in the management of carcinoma of prostate. A study of 44 cases. Specialist Pak J Med Sci. 1995;11:96–101.
- Seaman E, Whang M, Olsson CA, Katz A, Cooner WH, Benson MC. PSA Density (PSAD). Role in Patient evaluation and Management. Uro Clin North Am 1993;20:653–63.
- 17. Javiad Ms, Tasncem RA, Manan A. **Diagnosis of** carcinoma. The yield of serum PSA, DRE & TRUS. Pak J Surg 1996;12:91–104.
- Mettlin CJ, Murphy GP, Rodental DS, Menck HR. Cancer control and epidemiology, Cancer 1998;83:1679–84.
- 19. Carter HB, Piantadosi S, Isaacs JT. Clinical evidence for and implications of the multistep development of prostate cancer. J Urol 1990;143:742-6.
- 20. Sakr WA, Haas GP, Cassin BF, et al. The frequency of carcinoma and intraepithelial neoplasia of the prostate in young male patients. J Urol 1993,150:379-85.

Professional Med J 2014;21(3): 514-518.

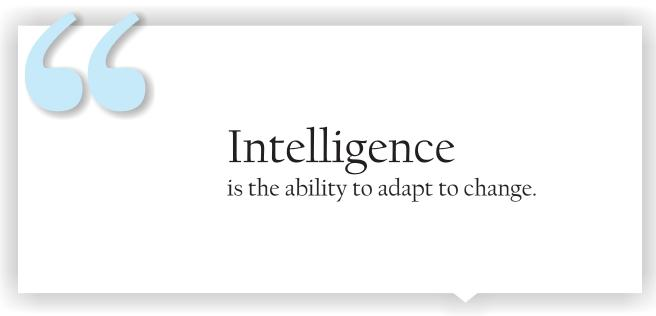
- 21. Carter HB, Piantadosi S, and Isaacs JT: Clinical evidence for and implications of the multistep development of prostate cancer. J Urol 143: 742–746, 1990.
- 22. Gann, P, et al., Interpreting Recent Trends in Prostate Cancer Incidence and Mortality Epidemiology, 1997. 8: p. 117-119.
- 23. Brewster, D., et al., **Rising incidence of prostate** cancer in Scotland: increased risk or increased detection? BJU International, 2000. 85: p. 463-473.
- 24. Potosky, A., et al., Rise in Prostatic Cancer Incidence Associated with Increased Use of

Transurethral Resection JNCI, 1990. 82: p. 1624-1627.

- Threlfall, T., D. English, and I. Rouse, Prostate Cancer in Western Australia: trends in incidence and mortality from 1985 to 1996 MJA, 1998. 169: p.21-24.
- Kamangar F, Dores GM, Anderson WF. Patterns of cancer incidence, mortality, and prevalence across five continents: defining priorities to reduce cancer disparities in different geographic regions of the world. J Clin Oncol 2006; 24: 2137–50.

# PREVIOUS RELATED STUDY

H A Mwakyoma, J L MAGANDI. PROSTATE CANCER; CORRELATION OF GLEASON'S SCORE AND PRETREATMENT PROSTATE ANTIGEN IN PATIENTS (Original) Prof Med Jour 17(2) 235-240 Apr, May, Jun 2010.



# Stephen Hawking

