https://doi.org/10.29309/TPMJ/2020.27.11.4577

# Demographic profile of fatal sharp force injuries: autopsy study at Tertiary Care Hospital.

- 1. MBBS, DMJ, CMT Assistant Professor Forensic Medicine Sargodha Medical College, University of Sargodha.
- 2. MBBS, DMJ Associate Professor Forensic Medicine Independent Medical College, Faisalabad.
- 3. MBBS, MCPS Assistant Professor Forensic Medicine Faisalabad Medical University, Faisalabad.
- 4. MBBS, DMJ, M.Sc, FCPS Professor / HOD Forensic Medicine Abwa Medical College, Faisalabad.
- 5. MBBS; M.Phil Assistant Professor Pharmacology Sargodha Medical College, University of Sargodha.
- 6. MBBS, MCPS Assistant Professor Forensic Medicine Sheikh Zayed Medical College, Rahim Yar Khan.

Correspondence Address:

Dr. Summyia Sadia Department of Forensic Medicine Sargodha Medical College, University of Sargodha. summyiasadia@hotmail.com

Article received on: 15/02/2020 Accepted for publication: 16/04/2020

# INTRODUCTION

All big hospitals should arrange for autopsy examination. A trend to dispose off cases of sudden deaths without autopsy is unscientific. Havard and Heasman have pointed out the danger of disposing of medicolegal cases without autopsy. Comparison of clinical diagnosis with autopsy finding has 50% disagreement and in half of those cases, the disagreement is the fact and not merely of opinion.<sup>1</sup> In the United States, violent deaths, suicide, homicide and accidents are the leading cause of death in people aged 1-39 and 3<sup>rd</sup> leading cause of death for people of all ages.<sup>2</sup> Autopsy plays a pivotal role in assessing cause, mode, manner and mechanism of death. This helps in dispensation of justice particularly in

Summyia Sadia<sup>1</sup>, Bashir Ahmad Siddiqui<sup>2</sup>, Kishwar Naheed<sup>3</sup>, Altaf Pervez Qasim<sup>4</sup>, Farwa Naqvi<sup>5</sup>, Fariha Tariq<sup>6</sup>

ABSTRACT... Objectives: To study the various aspects of fatal sharp force injuries in relation to the age groups, gender, affected body parts, manner of death, residential background & seasonal variation among the victims of unnatural deaths brought for medicolegal autopsy in a tertiary care hospital. Study Design: Cross sectional study. Setting: Postmortem Unit of DHQ Teaching Hospital, Sargodha. Period: 1st January, 2017 to 31st December, 2017. Material & Methods: The record of total 103 medicolegal autopsies were studied for the role of age, gender, body parts affected by external injury, area of jurisdiction of medicolegal cases with special consideration to mode, manner and cause of death. Results: Amongst the 103 medicolegal deaths, 98(95.15%) were male and rest 5(4.85%) were females. Those medicolegal cases belonged to different age group i.e. 1-10 years of age involved 3(2.91%), 11-21 years 11(10.68%), 21-30 years 37(35.92 %), 31-40 years 23(22.33%), 41-50 years 12(11.65%), 51-60years 14(13.59%) whereas age group of more than 60 years involved 3(2.92%) cases. Most of the victims 62(63.86%) were of rural back ground. Parts of body affected by visible injury included head 27(26.21%), neck 4(3.88%), thorax 13(12.62%), abdomen 2(11.65%), limbs 1 (0.97%) while in 46(44.66%) cases multiple injuries were observed over different parts of body. Majority 65(63.10%) cases were homicidal while 8(7.76%) were suicidal, 19(18.44%) were accidental. 8 (7.76%) died in custody of police and 2(1.94%) cases remained undetermined. Conclusion: The sharp force injuries were observed in majority of males belonging to the rural areas among the age group of 21-40 years. The most commonly affected body part was head involving 27(26.21%) cases. The prevalence of these deaths was more in the months of June, July (summer) and then November.

Key words: Injuries, Medicolegal Autopsies, Manner of Death, Prevalence, Sharp Force.

Article Citation: Sadia S, Siddiqui BA, Naheed K, Qasim AP, Naqvi F, Tariq F. Demographic profile of fatal sharp force injuries: Autopsy study at Tertiary Care Hospital. Professional Med J 2020; 27(11):2399-2402. https://doi.org/10.29309/TPMJ/2020.27.11.4577

> homicidal cases.<sup>3</sup> Such vicious means of deaths are indicative of extreme violence, increasing frequency of which leads an attention towards the developing sense of frustration and lack of self-esteem are indicative of mental disturbances in individuals.<sup>4</sup> Our study aims at audit of the medicolegal autopsies conducted at tertiary care hospital in Sargodha to establish a framework about prevalent cause, mode and means of deaths and relate them to the variables of age, sex, ethnicity and season. It will help to control the effect by eradicating the violence and its contributory factors. Hence justice can be dispensed effectively.

Professional Med J 2020;27(11):2399-2402.

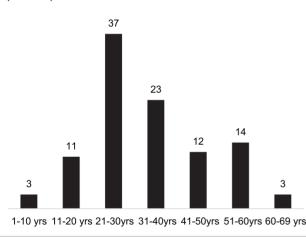
## MATERIAL & METHODS

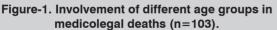
A retrospective study was conducted in autopsy room of DHQ teaching hospital, Sargodha. The medicolegal autopsies reported from 1<sup>st</sup> January 2017 to 31<sup>st</sup> December 2017 were included. Information regarding age, gender, parts of body affected by external injury and area of jurisdiction of the particular cases were noted in predesigned proforma. Special consideration was given to the mode, manner and cause of deaths. The data was tabulated and analyzed by descriptive analysis.

### RESULTS

Amongst 103 medicolegal deaths, 98(95.15%) were males and 5(4.85%) females. These medicolegal cases belonged to different age groups i.e. from age 1-10 years 3(2.91%), 11-21 years 11(10.68%), 21-30 years 37(35.92%),

31-40 years 23 (22.33%), 41-50years12 (11.65%), 51-60 years 14(13.59%) and more than 60 years 3(2.92%).





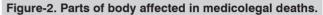
Most of the victims 62(63.86%) were of rural back ground. Parts of body affected by visible injury included head 27(26.21%), neck 4(3.88%), thorax 13(12.62%), abdomen 2(11.65%), limbs 1(0.97%) and multiple injuries 46(44.66%).

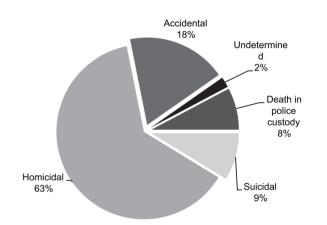
Majority of cases were homicidal 65(63.10%) while 8(8.73%) were suicidal, 19(18.44%) were accidental, 8(7.76%) died in police custody and 2(1.94%) cases remained undetermined.

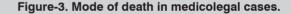
The prevalence of these deaths was more in the

50 45 40 35 30 25 20 15 10 5 0 Head Neck multiple Thorax abdomen lim iniuries

months of June, July (summer) and November.







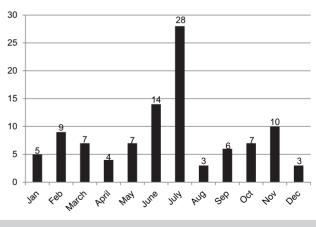


Figure-4. Seasonal variation of medicolegal deaths.

#### DISCUSSION

Wounds originated from the use of pointed objects or objects having sharp edges are named as "sharp force injuries." Sharp force injuries

consist of injuries with comparatively well-defined linear separation of tissues. It occurs when a sharp-edged or a pointed object touches the skin and underlying tissues.<sup>5</sup> It is very common to use sharp weapon in cases of homicidal as well as suicidal situation.<sup>6,9</sup> In Pakistan the incidence of sharp edged is quite high as in other parts of the world.<sup>3,10,11</sup>

The instruments used for this type of sharp force injury include razors, blades, scalpel, scissors, box cutter, saws etc. Similar types of weapons were used to cause wound in study done in 2008, where commonly used objects were knives (62%) and razor blades (15%).<sup>12</sup>

In recent study, we investigated total 103 medicolegal cases. There were obvious male predominance 98 cases (95.15%). In a study at Charles Nicholas Hospital, 636 victims were autopsied over a period of ten years, out of which majority (79.7%) were males.<sup>13</sup> Similarly, most of the cases of homicide have male prevalence.<sup>7,11,14,15,16</sup>

The age prevalence in our study was between 21-30 years. This is in contrast with other studies and the age factor seems to be variable among different studies. In one study the age range of medicolegal deaths was between 21-40 years<sup>3,17</sup> and in other it was 20-39 years.<sup>18</sup> Most of the victims 62(63.86%) were of rural back ground.<sup>7</sup>

The locations of wound in these cases were targeted at multiple sites in most of the cases 46 (44.66%). In contrast, head trauma (64.2%) is major site of injury in case of blunt trauma.<sup>7</sup> Other parts of body affected by visible injury included head 27 (26.21%), neck 4(3.88%), thorax 13(12.62%), abdomen 2(11.65%) and limbs only 1(0.97%).

The prevalence of these deaths was more in the months of June, July (summer) and then November. In contrast newer studies suggest that there is little effect of seasons and the temperature aggression theory seems to be wrong.<sup>19,20</sup>

# CONCLUSION

The sharp force injuries were observed in majority (95%) males with ages of 21-40 years belonging to the rural areas. The most commonly affected body part was head. The prevalence of deaths due to sharp force injuries was more in the months of June, July (summer) and then November. **Copyright**© **16 Apr, 2020.** 

#### REFERENCES

- Mirza FH, Hassan Q, Mamon AA. Audit of sharp weapon deaths in metropolis of Karachi–an autopsy based study. Journal of Ayub Medical College Abbottabad. 2010; 22(4):176-8.
- Hodgson NF, Stewart TC, Girotti. Autopsies and death certification in deaths due to blunt trauma: what are we missing? Canadian Journal of MJ surgery. 2000; 43(2):130.
- Ambade VN, Godbole HV. Comparison of wound patterns in homicide by sharp and blunt force. Forensic science international. 2006; 156(2-3):166-70.
- Faretra G. A profile of aggression from adolescence to adulthood: An 18-year follow-up of psychiatrically disturbed and violent adolescents. American Journal of Orthopsychiatry. 1981. 51(3):439.
- Chenpanas P, Bir C. Fatal injuries of law enforcement/ correctional officers attacked with sharp-edged weapons. Journal of forensic sciences. 2017; 62(3):700-4.6.
- Holinger PC. Violent deaths as a leading cause of mortality: an epidemiologic study of suicide, homicide, and accidents. The American journal of psychiatry. 1980 Apr.
- Bashir MZ, Saeed A, Khan D, Aslam M,Iqbal J, Ahmad M. Pattern of homicidal deaths in Faisalabad. Journal of Ayub Medical College, Abbottabad: JAMC. 2004; 16(2):57-9.
- Nell V, Brown DS. Epidemiology of traumatic brain injury in Johannesburg—II. Morbidity, mortality and etiology. Social Science & Medicine. 1991; 33(3):289-96.
- Sheridan DJ, Nash KR. Acute injury patterns of intimate partner violence victims. Trauma, Violence & Abuse. 2007; 8(3):281-9.
- Fukube S, Hayashi T, Ishida Y, Kamon H, Kawaguchi M, Kimura A, Kondo T, et al. Retrospective study on suicidal cases by sharp force injuries. Journal of forensic and legal medicine. 2008; 15(3):163-7.

- Vassalini M, Verzeletti A, De Ferrari F. Sharp force injury fatalities: A retrospective study (1982–2012) in Brescia (Italy). Journal of forensic sciences. 2014; 59(6):1568-74.
- Karger B, Niemeyer J, Brinkmann B. Suicides by sharp force: Typical and atypical features. International journal of legal medicine. 2000; 113(5):259-62.
- Khalil BM, Farhani F, Harzallah H, Allouche M, Gharbaoui M, Banasr A, B enzarti A, Hamdoun M, et al. Patterns of homicide in North Tunisia: A 10-year study (2005– 2014). Injury prevention. 2018; 24(1):73-7.
- Siddiqui BA, Saeed A, Masud U, Awan ZL, Khawaja AR. Epidemeology of homicidal deaths. The Professional Medical Journal. 2013 Oct 15;20(05):793-7.
- Gupta A, Rani M, Mittal AK. A study of homicidal deaths in Delhi. Medicine, science and the law. 2004; 44(2):127-32.

- Naheed K, Nadeem S, Iqbal M, Qasim AP, Sadia S, Siddiqui BA. Medicolegal autopsies; audit of medicolegal autopsies in faisalabad city. Professional Medical Journal. 2019 Jun 1;26(5).
- Bhatti MA, Mahmood S, Hanif S. Profile of medicolegal cases attending trauma center of District Headquarter Teaching Hospital, Gujranwala. Esculapio. 2013; 9(3):146-9.
- Timsinha S, Kar SM, Baral MP, Ranjitkar M. Profile of pattern of medico-legal cases in the casualty of A Teaching Hospital of Western Region of Nepal. Journal of Indian Academy of Forensic Medicine. 2015; 37(1):46-9.
- 19. Pereira DV, Andresen MA, Mota CM. A temporal and spatial analysis of homicides. Journal of Environmental Psychology. 2016; 46:116-24.
- Haberman CP, Sorg ET, Ratcliffe JH. The seasons they are a Changin' testing for seasonal effects of potentially criminogenic places on street robbery. Journal of Research in Crime and Delinquency. 2018;55(3):425-59.

#### AUTHORSHIP AND CONTRIBUTION DECLARATION

Sr. #	Author(s) Full Name	Contribution to the paper	Author(s) Signature
1	Summyia Sadia	Planning & designing of study, Collection & processing of data / Manuscript writing.	f gul
2	Bashir Ahmad Siddiqui	Statistical analysis / References writing.	lishiniti
3	Kishwar Naheed	Authentication of references / Literature review & proof reading	(K Naked
4	Altaf Pervez Qasim	Comparison with other studies.	and the second s
5	Farwa Naqvi	Manuscript Editing / Discussion.	Erwan
6	Fariha Tariq	Tabulation of resutls / Critical review / Proof reading.	Ala.